LEVERAGING NEURAL NETWORK ALGORITHMS AND TECHNIQUES IN THE EFFECTIVE DETECTION OF BREEDS OF VARIOUS ANIMALS

Namrata Deswal

GD Goenka World Institute Lancaster University, Gurugram, Haryana

ABSTRACT

Completed many analysis in breed detection utilizing picture handling by numerous specialists, executed in different applications like an electronic clinical record for creatures that assist with recognizing canines using picture handling. A few specialists have worked on identifying fiducial focuses on faces, which has expanded progress in AI. A few analysts have made an application that helps observe missing young doggies by removing the facial, including convolutional brain organizations. These papers have an essential spotlight on picture handling. As indicated by these proposed frameworks, the interaction is perplexing, and prehandling may not be exact, assuming the creature in the picture is to some degree stowed away. Likewise, considering various animals in the image, the proposed framework doesn't perceive every one of the creatures. Through this review, we are attempting to conquer the deficiencies of these frameworks.

I. INTRODUCTION

Camera-based frameworks appear to be the ideal choice to proficiently distinguish street creatures before crashes with vehicles analysed to the arrangements referenced previously. For this reason, we present the primary thought behind the discovery and acknowledgment of animals either by pictures. Creature recognition, particularly in the evening, is an exceptionally provoking issue because of the encompassing conditions, for example, light changes and jumbled foundation; then again, the sizeable intra-class changeability between various sorts of creatures and between creatures of a similar class. Shockingly, creature recognition frameworks for crash relief have not gotten excessive interest from the PC vision local area. In this review, we addressed the accompanying stages for order and ID.

A. Recognition

A characteristic method for identifying creatures utilizing cameras is through one of the current recognition plans, particularly those applied for the location, for example, identification through surface highlights, various elements, or angle highlights.

B. Surface Features Based Detection

Some surface highlights, for example, Haar-like elements, are generally utilized in object discovery. One of the most well-known and spearheading works on human-face location depends on Haar-like features that take on a fountain AdaBoost classifier. This, moreover, presents a rapid strategy to compute the Haar highlights called primary picture.

INTERNATIONAL JOURNAL OF INVENTIONS IN ENGINEERING AND SCIENCE TECHNOLOGY

C. Angle Features-Based Detection

Inclination highlights, for example, Scale-invariant Feature Transform (SIFT) or Histogram of Oriented Gradient (HOG), can suitably depict the article's edge and shape. One forward leap in object identification happened in an angle, including an area.

D. Variety Based Detection

Other than surface and shape highlights, various descriptors can distinguish creatures, particularly in the daytime. Variety extraction can be performed utilizing division strategies, strengthening explicit tones, and disregarding unsatisfactory locales or clamour.

E. Detection

The acknowledgment stage gets a rundown of ROIs that contain at least one creature conceivably. In this stage, ROIs have named creature or non-creature, with negligible bogus up-sides and misleading negatives. Creature acknowledgment is generally performed utilizing format coordinating or, on the other hand, AI methods like Neural Network (NN), Support Vector Machine (SVM), and AdaBoost. The decision of the appropriate acknowledgment calculation relies upon the preparation test measurements (e.g., class dissemination and size), the highlights utilized, and the location calculation's result.

F. Picture Features Extraction

Highlights are elements of the first estimation factors valuable for a picture's order and example acknowledgment. Highlights extraction characterizes many elements or picture attributes, which will most productively or genuinely address the primary data for discovery examination, and grouping. Highlights extraction means improving object discovery and arrangement viability and effectiveness.

II. PROCEDURE AND ARCHITECTURE APPROACH

To execute our proposed framework for distinguishing the creature and identifying its count of it, we have planned a proclamation, as displayed in figure 1

e-ISSN: 2454-9584; p-ISSN: 2454-8111

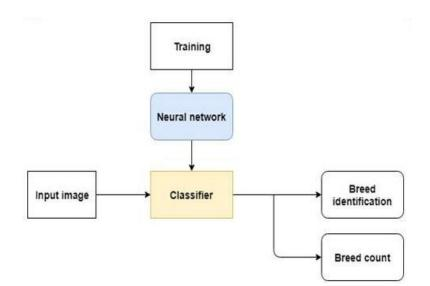


Figure 1: Flowchart

The info is the picture, and after correlation with the prepared dataset, the result is the anticipated worth of the creature alongside its count.

Here, a marked dataset is first taken, and the dataset is finished. This prepared dataset is passed to CNN. This CNN will remove highlights of various creatures like eyes, nose, shape and size, Hair, etc.

From that point forward, the information is passed to the classifier. An info picture is given to the classifier to test the prepared dataset. Here in this stage classifier will contrast the info picture and an arranged dataset picture. Lastly, it will give yield as distinguishing proof of creature breed and count of it.

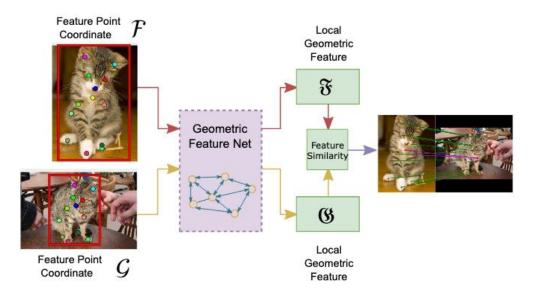


Figure 2: Feature Extraction process

INTERNATIONAL JOURNAL OF INVENTIONS IN ENGINEERING AND SCIENCE TECHNOLOGY

Figure 2 will portray the component extraction of the dataset that can be conceivable. How those element focuses are plotted on the abovementioned picture is finished. This goes under picture handling. To more readily comprehend, a quick working of the wordings referenced above is displayed in Figure 3.

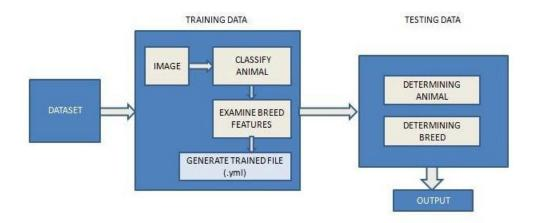


Figure 3: Proposed system brief Idea

In figure 3, the right off the bat marked dataset is taken and passed in the preparation and grouping module of the undertaking. The example picture is taken in the preparation stage, and afterward, the picture characterization is finished. After that highlight extraction is done, it will produce a prepared record in extension(.yml) design. An example picture is given to test every one of the modules filling in as predefined in the testing stage. Here at long last, we will get the result as deciding creature and variety of it.

III. CONCLUSION

In this paper, the cutting-edge innovation is utilized for creature ID with their count of breeds. Tried the proposed strategy through a contextual analysis on a freely accessible creatures' dataset. A biologist is a keener on distinguishing individual creatures with their species count. Hence, separated the different nearby and printed highlights from a picture by utilizing CNN. The proposed framework utilizes a marked dataset for preparing an order to assess types of creatures with a precise count. The framework's exactness is excellent given discriminative positive and negative picture estimations.

REFERENCES

[1] C. Szegedy, W. Liu, Y. Jia, P. Sermanet, S. Reed, D. Anguelov, D. Erhan, V. Vanhoucke, and A. Rabinovich. Going deeper with convolutions. In IEEE conference on computer vision and pattern recognition, pages 1-9, 2015.

[2] T. P. Moreira, M. L. Perez, R. de Oliveira Werneck, and E. Valle. Where is my puppy? retrieving lost dogs by facial features. Multimedia Tools and Applications, 76(14):15325-15340, 2017.

[3] Hayder Yousif, Jianhe Yuan, Roland Kays, Zhihai He." Fast Human-Animal Detection from Highly Cluttered Camera-Trap Images Using Joint Background Modeling and Deep Learning Classification".978-1-4673-6853-7/ ©2017 IEEE

[4] Bruna Vieira Frade Erickson R. Nascimento." A TWO-STEP LEARNING METHOD FOR DETECTING LANDMARKS ON FACES FROM DIFFERENT DOMAINS" (Universidade Federal de Minas Gerais (UFMG), Brazil ISBN:2655978-1-4799-7061©2018 IEEE

[5] Pragya Gupta and Gyanendra k. Varma (National Institute of Technology, Kurukshetra) "Wild Animal Detection using Discriminative Feature-oriented Dictionary Learning "International Conference on Computing, Communication and Automation (ICCCA2017) ISBN: 978-1-5090-6471 ©2017 IEEE